Dim L

10.16\_

Dim B

Dim C

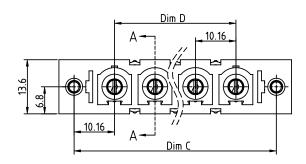
RECOMMENDED P.C.B LAYOUT TOP VIEW

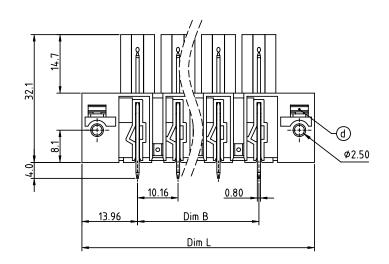
10.16

Ø1.70

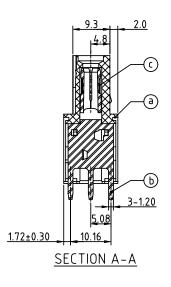
5.08

PRODUCT NUMBER	PITCH
KLxx62x000J0G	10.16 mm





1



## Material:

13.96

(13.6)

2-Ø3.20

- Item@Terminal(housing): Thermoplastic(UL94-V0)
- Item © Pin: Copper Tin plated
- Item@Wire quard:Stainless Steel
- Item@With flange nut : Steel zinc plated M3

Electrical: cULus /IEC

- Voltage rating: 300V /1000V
- Current rating: 55A / 76A
- Withstanding Voltage:1.6 KV / 8 KV
- Operating temperature: -40°C to +115°C
- Soldering temperature:260°C±5°C/5 Sec
- Safety Approval:

ľ	<u> </u>	DART NO . KI 60 0 00 10 C
	(N-1)×10.16+27.92	PART NO.: KL xx 62 x 0 00J0 G T T T
	(N-1)×10.16	Color RoHS compliant
	(N-1)×10.16+20.32	Solid block 0 Black (RAL9005) (lead<4%)
	(N-1)×10.16	No. of poles 2 Red (RAL3001/D) In copper Alloy 02 2poles 3 Orange(RAL2011/P)
)	er of poles	03 3poles 4 Yellow(RAL1018/A)
s	Tolerance	5 Green(RAL6018/T) 12 12poles 6 Blue (RAL5015/A)
)	±0.25	8 Grey(RAL7035/D)

9 White(RAL1102)

C Green(RAL6018/U)

mat'l. code						surface /tole				olerance		projection			pro	duc <sup>1</sup>	t fai	nily					
						ASME Y14.5 V ASME Y14.5						₩<			TERMINAL BLOCK								
Itr	ecr	no	dr	dat	e.	tolera	nces	unless	otherw	erwise specified			クト	J	title	е							
						angl	, j	X.±0.5				ММ	_	TERMINAL BLOCK									
						ungles o			X.X±	:0.3													
						X°±	11		X.XX±0.1			sca	le		PLUGGABLE PCB PLUG, WITH FLANGE, VERTICAL								
						dr	EVIN	EVIN ZHONG EVIN ZHONG		050	314				dwg	j no			s	heet	. 1 (	of 1	size
						engr	EVIN			050314		FCj			KLxx62x000J0G								١,,
						chr HANKE F		E FENG 050314					NEXX0ZX00030G							A <sub>4</sub>			
						appd	SH	11 JU	N	050314		_			type					CUSTOMER Dro			
she	et	revi	sion	Α																			
lind	ex	she	et	1																			

В

form: A4mmXLc

**DIMENSION** 

Dim L Dim B

Dim C

Poles 2p-6p

7p-12p

±0.35

Dim D | (N-1)×10.16 N=Number of poles

2

PDS: Rev :A 3

STATUS:Released

Printed: Jul 01, 4014

В